

ECOL

-

991MF Mortice Lock

Legge's 991MF configured as either a Combination or Vestibule Mortice Lock has been designed specifically to meet the requirements of the Australasian market. The 991MF is ideally suited for commercial, industrial, institutional, and government buildings where durability and security are of major importance.

The 991MF has a high purity die cast zinc alloy case to provide rigidity and precision. Major internal components are made of either stainless steel or sintered steel/ copper alloy to provide durability and strength.



Features

- Anti-lockout is now non-handed
- Multi-function case allows easy conversion of a vestibule lock function (inside handle free) to a combination lock function (both handles locked) by a simple external operation
- Reversible stainless steel latch adjusts for inwards/ outwards opening and left/right hand without case disassembly
- Standard lock suitable for doors 32mm to 50mm thick. Extended cylinders, spindles, and strike plates available to accommodate thicker doors and wider jambs
- Bolt-through fixing for 50.8mm diagonal, 38mm-41mm horizontal fixing door furniture, and QuickFix™ furniture
- Follower will accept 7.6mm-8mm furniture spindles, with no adjustment necessary
- Closed through holes to reduce dust getting into the lock
- Radiused latchbolt for smoother closing action
- Quick change cylinder retaining pins
- Extended door gap range to accommodate deadlatching on a wider range of doors

Warranties		
Mechanical	30 years	



Specification guide

Model	Function	Finish
L991MFL91	Entry lock (single entry)C1 Glass door lockC7 Entry lockC21 Turn entry lockC23 Double cylinder lockC27 Single cylinder lockC27 Single cylinder lockC33 Privacy latchC33 Passage latchC33 Passage latchC57 Vestibule lock (single entry)V1 Exterior and exit lockV7 Storeroom lockV9 Single action lockV9 Single action lockV9 Single action lockV21 Anti-lockout lockV25 Office/classroom locking latchV31 Exit latchV55	Antique Bronze ChromePlate Oil Rubbed Bronze PolishedBrass Satin Black Chrom Satin Black Chrom Satin Black Unlacq Satin Chrome Plate

Antique Bronze......ABZ ChromePlate....CP Oil Rubbed Bronze...ORB PolishedBrass....PB Satin Black Chrome...SBC Satin Brass....SB Satin Black Unlacquered....SBU Satin Chrome Plate....SCP

Backset

60mmstandard	

1. Function

	Select the desired function e.g., 991MF multi-function lock L91
2.	Sub-function Select the required sub-function e.g., C1 Entry lock (single entry)
3.	Finish Select the desired finish e.g., Satin chrome plateL91C1S

Finishes



Testing and Compliance

Fire Rating:



Successfully tested on fire door assemblies up to 4 hours in accordance with AS 1905 Part1: Fire resistance doorsets. Refer fire door manufacturer for approval.



Security: Legge 991MF conforms with S7 (Physical Security) Australian Lock Standard (AS 4145.2-2008). S8 and SL8 physical security achieved when installed with door furniture and anti-drill cylinder. SC7 cylinder security standard (SC8 available). K6 for keying security.



Corrosion:

Rated C7 for corrosion

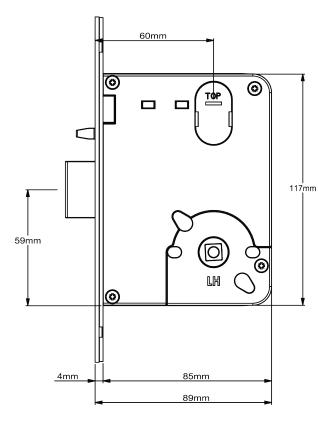


Durability: Rated D8 for durability





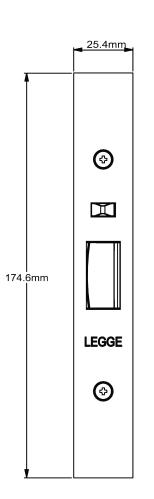
Legge 991MF Lock

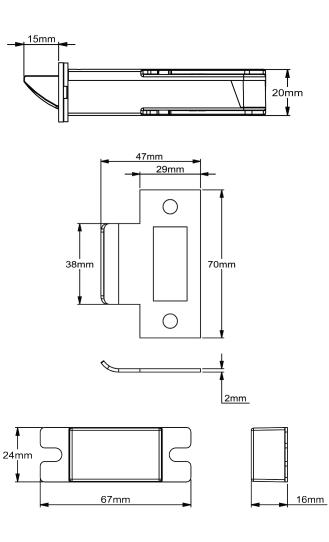


- Vestibule functions: key or turn locks or unlocks external handle, internal handle always free
- Combination functions: key or turn locks or unlocks both handles
- Deadlatching engages when door is in closed position
- Reversible bolt for handing

Specifications

•	
Door type	Timber or metal
Door thickness	32mm to 50mm standard, extended cylinders, spindles and strike plates available to accommodate thicker doors
Lock case	High purity zinc alloy
Outer forend	Stainless steel or brass
Inner forend	Stainless steel
Bolt	Stainless steel
Sub-bolt	Stainless steel
Spindles	2 split spindles 32mm
Strike plate	Stainless steel or brass 45mm standard. 40mm, 50mm, 60mm, 70mm, 80mm & 90mm available
Backset	60mm (refer to 990MF for 70, 89, and 127 backsets)
Key cylinder	C4 6 Pin keyway standard, Schlage C6 pin keyway optional, Schlage SR1 Restricted keyway optional, Schlage Everest Open & Restricted keyways optional
Door gap	3mm - 8mm
	Door thickness Lock case Outer forend Inner forend Bolt Sub-bolt Spindles Strike plate Backset Key cylinder







Legge 991MF Configurations

V1 - Vestibule lock (single entry) Outside: Key operates bolt at all times. Handle operative except when locked by inside turn **6B** Inside: Turn locks and unlocks outside handle. Handle always operative C1 - Entry lock (single entry) Outside: Key operates bolt at all times. Both handles operative except when locked by inside turn Inside: Turn locks and unlocks both handles V7 - Exterior & exit lock Outside: Key operates bolt at all times. Handle operative except when locked by inside key 2 Inside: Key locks and unlocks outside handle. Handle always operative C7 - Shopfront door lock Outside: Key operates bolt at all times. Both handles operative except when locked by inside key Inside: Key locks and unlocks both handles V9 - Storeroom lock Outside: Key operates bolt at all times. Handle always inoperative Inside: Handle always operative V21 - Vestibule lock Outside: Key locks and unlocks handle. Handle operative except when locked by outside key or inside turn

Inside: Turn locks and unlocks outside handle. Handle always operative

C21 - Entry lock

Outside: Both handles operative except when locked by outside key or inside turn Inside: Turn locks and unlocks both handles

C23 - Turn entry lock

Outside: Both handles operative except when locked by outside key Inside: Turn operates bolt at all times

V25 - Anti-lockout Lock

Outside: Key locks and unlocks handle. Handle operative except when locked by outside key or inside turn. Closing door or operating inside handle will unlock mechanism and make the outside handle operative

Inside: Turn locks and unlocks outside handle. Handle always operative

Note: Configurations and images shown are Right Hand. Refer to installation instructions for handing (vestibule or combination).



1A

2





Legge 991MF Configurations

C27 - Double cylinder lock

Outside: Both handles operative except when locked by outside or inside key Inside: Both handles operative except when locked by inside or outside key

V31 - Office/classroom locking latch

Outside: Key locks and unlocks handle. Handle operative except when locked by outside key Inside: Handle always operative

C31 - Single cylinder lock

Outside: Both handles operative except when locked by outside key Inside: Handle operative except when locked by outside key

C33 - Privacy latch

Outside: Operative except when locked by inside turn. Emergency button unlocks both handles Inside: Turn locks and unlocks both handles

V55 - Exit latch Outside: Handle always inoperative Inside: Handle always operative

C57 - Passage latch Outside: Always operative Inside: Always operative

6B

Note: Configurations and images shown are right hand. Refer to installation instructions for handing (vestibule or combination).

Legge 991 Cams and Cam Adaptors

1A Adaptor





The #1 Cam and 1A Adaptor are designed to pull back the latch, providing a single entry by key (#1 Cam) and turn (1A Adaptor)

5

The #5 Cam is designed to be used in conjunction with the 9A Adaptor, so that the locking bar position can be shifted (unlocked) and down (locked)

2

6B Adaptor



The #2 Cam shifts the position of the locking bar up (unlocked) and down (locked) to change the state of the lockable handles

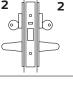
The 6B adaptor has been designed to work for all 991, 990 and 995 mortice locks for standard turn functions

9A Adaptor



The 9A Adaptor must be used instead of the 6B Adaptor for turn functions, **when the** anti-lockout feature is enabled





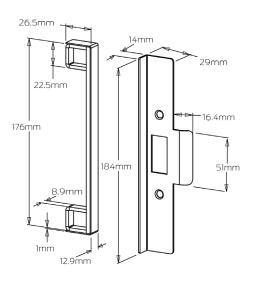
2



Legge 991MF Series accessories

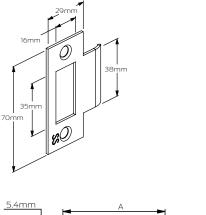
R13 Rebate kit for V and C Series

This kit adapts latches and strikes for 13mm rebated door preparations **Finishes:** Satin Stainless Steel or for special finishes available, refer to page 2



Non-standard strikes

Component Variants				
Description	А	В		
LL40 Ext Striker	40	32		
LL50 Ext Striker	50	42		
LL60 Ext Striker	60	52		
LL70 Ext Striker	70	62		
LL80 Ext Striker	80	72		
LL90 Ext Striker	90	82		





© Allegion 2022. All rights reserved. Material and design specifications subject to change without notice. Product colour reproduction is as near to actual product colour as production methods allow. Warning: Products in this brochure are the subject of registered designs and patents. This brochure relates to Australian and New Zealand products only and some product, design or specifications may differ in other countries.

